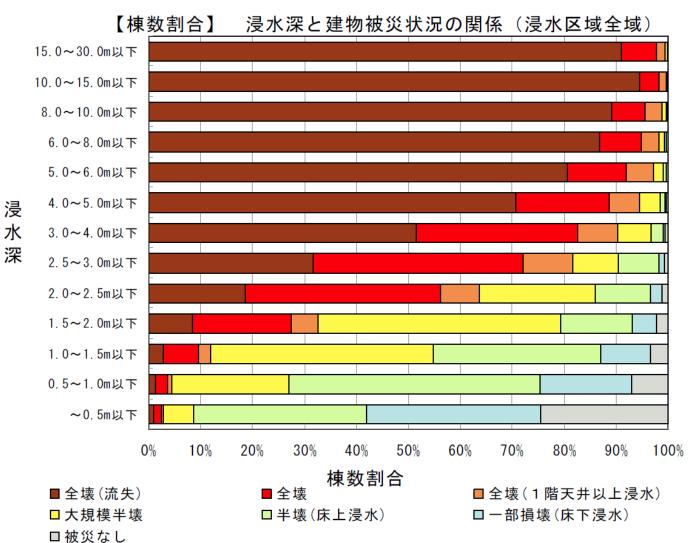
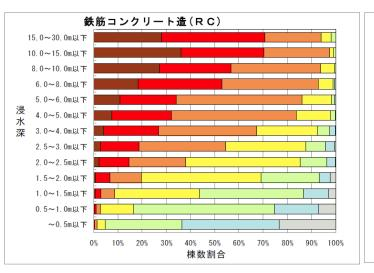
## Relation between inundation depth and damage of structures due to the 2011's Tsunami

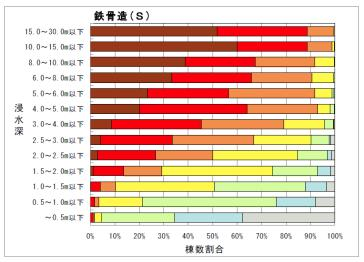
The report by city bureau of MLIT

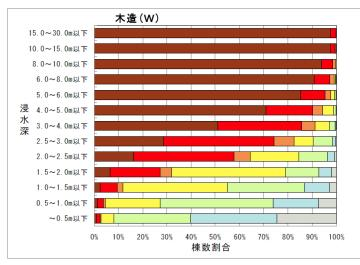


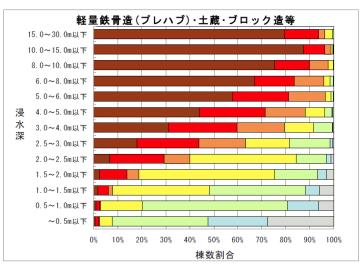
## Relation between inundation depth and damage of structures Kind of structures

## The report by city bureau of MLIT









凡例 ■全壊(流失) □大規模半壊 □被災なし

■全壊□ 半壊(床上浸水)

■全壊(1階天井以上浸水) □一部損壊(床下浸水) http://fukkou.csis.u-tokyo.ac.jp/

ID: taro.arikawa

Password: Q453WoV0